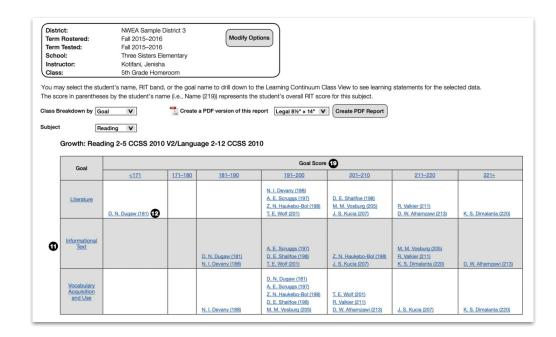


# **Liftoff + NWEA MAP Reports**

#### **NWEA Class Breakdown Report**

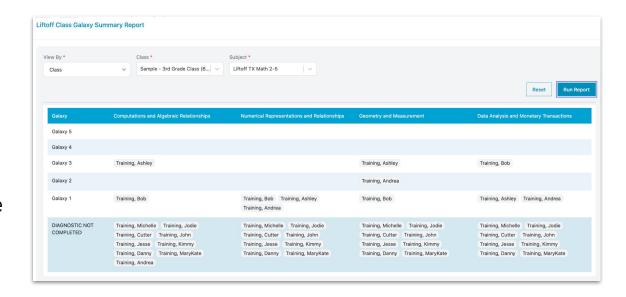
This report from NWEA MAP shows students grouped by RIT score and domain for each content area.



## **Liftoff Class Galaxy Summary Report**

The Progress Learning Liftoff Class Galaxy Summary Report pairs with the NWEA Class Breakdown Report by showing current groups of students by academic level.

This helps ensure students are progressing to reach their projected RIT scores for MOY and EOY MAP assessments.



#### **NWEA Student Profile Report**

The NWEA Student Profile Report shows the overall RIT scores for a content area and a detailed breakdown of achievement measures, instructional areas, and growth goals within a content area.

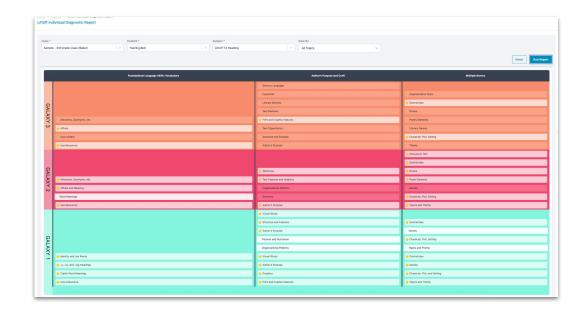
This report also provides a chart of individual student growth over time in a content area with their projected RIT scores for MOY and EOY MAP assessments.



## Liftoff Individual Diagnostic Report

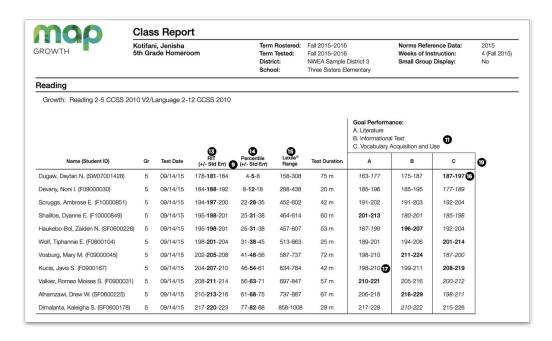
The Liftoff Individual Diagnostic Report shows the lowest skill gap identified from NWEA MAP and the Galaxy Level they will begin working on within each domain for a content area.

This pairs with the NWEA Student Profile Report because it shows identified skills that align with the RIT score results. Students can track skill goals in Liftoff to reach their projected RIT scores for MOY and EOY assessments.



#### **NWEA Class Report**

This report from NWEA MAP shows each individual student's RIT scores averaged for the content area and broken down into specific content domain areas.



## **Liftoff Detail Growth Report**

The Liftoff Detail Growth Report pairs with the NWEA Class Report because it provides a comparison between the starting grade level aligned with the RIT score and the current grade level. It also shows overall growth within Liftoff.

