

WHAT'S NEW

2023-2024

Table of Contents



Student Features	. 3
Teacher Dashboard and Instructional Features	. 6
Assessment and Assignment Center	.10
Reports	. 14
2023 Updates Snapshot	. 16

Student Features

Game Arcade for 6th-12th Grade Students

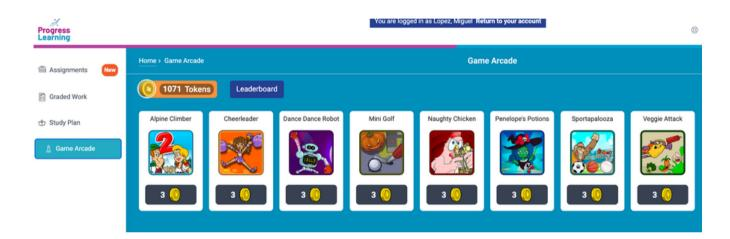


What is it?

Students in grades 6-12 are rewarded with tokens for completing activities in Progress Learning. Click <u>here</u> to learn how students earn tokens. The Arcade gives students the option to play reward games by spending tokens.

Where can I find this feature?

6th-12th grade students can access the Game Arcade by clicking on "Game Arcade" in the navigation menu on the left side of the screen. Click <u>here</u> to learn more.



How do students earn tokens?

Completing assignments:

- Assessments
- Practice Tests
- Practice Questions
- Video Assignments
- Constructed Response Assignments

Completing "Recommended Practice" in Graded Work:

- Videos
- Practice Questions

Completing independent work in the Study Plan:

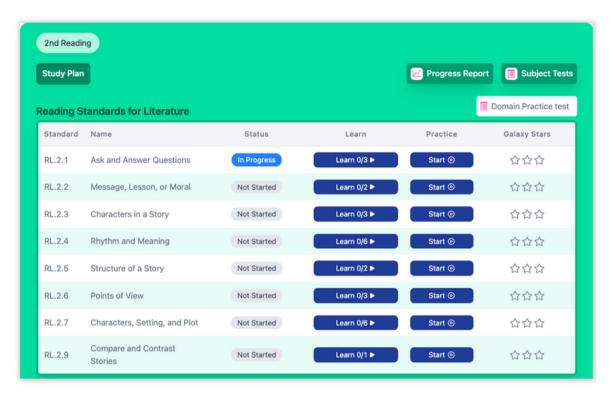
- Videos
- Practice Questions
- Subject Tests
- Domain Tests

*Score 70% or hig	her to earn tokens
0 tokens	below 70%
1 token	70-79%
2 tokens	80-99%
3 tokens	100%

Study Plan Updates for 2nd-5th Grade

What features have been updated?

Domain tests are now accessible with each domain table rather than located in the practice tests tab.



Study Plan Updates for 6th-12th Grade Students

What features have been updated?

Layouts have been updated for middle and high school Study Plans.

iome > Study Plan Subjects > Study Pl	an Standards	Study	y Plan		
th Grade Math					Subject Tests
Subject	Overall Dot Rank Dot Rank for all activities	Total Completed Assignments	Study Plan Activities Practice test, Videos & Questions	Total Time Spent	Dot Rank Summary View
7th Grade Math	0.6	0	0		Progress Report
robability and Numerical Repr	esentations				Domain Practice test
NAME	OVERALL DOT RANK Dot Rank for all activities	VIDEO	s	QUESTIONS	PRACTICE PROGRES
[7.2(A)] Relationships Between Rational Numbers	0 •			Ø 0/1	0.00%
[7.6(A)] Represent Sample Spaces	O •	• 0/:	2		0.00%
[7.6(C)] Predictions: Experimental Probability	0 e			0/1	0.00%

Focus Areas in Study Plans K-12th Grade

What is this feature?

Diagnostics will no longer be required in order to generate results to create a learning path for students. Any standards where 2 or more questions have been answered will be included for students.

Focus Areas are individualized learning plans that identify which standards and skills students need further practice on. These standards will be identified in red as Critical Need for Study or yellow as Some Study Required.

Students will work towards earning an 80% or higher across all activities in Progress Learning to master each standard. This Focus Area individualized learning plan will be a culmination of activities from assignments, assessments, and practice from the Study Plan.

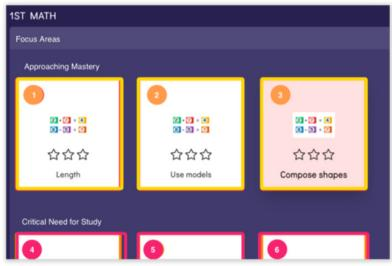
Where can I find this feature?

Students will find their Focus Areas within their Study Plan. They will select the tab next to "Study Plan" to find which specific standards need further practice and review.

How do students use this feature?

Students can master the standards in their Focus Areas by reviewing videos and questions under the Learn column and then completing 10 practice questions under the Practice column.

K-1st Grade Focus Areas



2nd-5th Grade Focus Areas

3rd Grade R	leading				
Study Plan	Focus Areas				Progress Report Subject Tests
	hing Mastery Critical Neval Score of 80% or higher acro master each standard.				
STANDARD	NAME	LEARN	PRACTICE	OVERALL SCORE (ALL ACTIVITIES)	QUESTIONS ANSWERED
3.6(E)	Connections		Resume 💿	75 %	4
3.11(D)	Conventions		Resume 🕞	75 %	4
3.2(B)	Spelling	Learn 0/2 ►	Start 🕑	67 %	3
3.9(C)	Drama		Start 🕑	67 %	3
3.9(E)	Argumentative Texts	Learn 0/1 ►	Start 🕑	67 %	3
3.3(B)	Use Context	Learn 0/4 ►	Resume 💿	33 %	3
3.7(D)	Paraphrase and Summarize (Info)	Learn 0/1 ►	Start ©	33 %	3
3.9(B)	Poetry Elements	Learn 0/3 ►	Start ©	25 %	4
3.10(A)	Author's Purpose and Message (Info)	Learn 0/1 ►	Start 🕑	0%	3

6th-12th Grade Focus Areas

Study Plan Focus Areas		6	Approaching Mastery ECritical arn an overall socre of 80% or higher rogress Learning to master each sta	across all activities in
iology EOC (TEKS Streamlined)				
Name	Overall Dot Rank Dot Rank for all activities	Questions Answered	Videos	Questions
[B.5.8] Nucleic Acids and Cell Differentiation	75 ⁹	16	0 0/4	•
[B.6.A] DNA	75 [©]	4	0 0/14	0
[B.7.A] Common Ancestry	67 °	6	0 0/4	0
[B.4.A] Prokaryotic and Eukaryotic Cells	60°	22	0 0/2	0
(8.7.8) Fossil Record	60°	6	0 0/2	•
[B.7.D] Elements of Natural Selection	(33 ⁰	6	0 0/1	0

Resource Center

What is it?

The Progress Learning Resource Center includes helpful guides and resources, announcements, and an interactive feedback module. Click <u>here</u> to learn more.

Where can I find this feature?

The Resource Center can be accessed by clicking on the Resource Center icon in the bottom right corner of the screen.

1	nt/Assignment Center							
	nt/Assignment Center							Shortcuts ?
		Assessmen	I	Class Management	1	Ø My Assessments	I	Ø My Assignments
	al Resources	@ Instruction	I	@ User Management	I	@ Assignment Builder	I	🖉 Assessment Builder
Create Class								My Classes
Progress Report	Gradebook	Class Details						Class Name
2	0	盘						11th Grade Class
<u>10</u>		应						3rd Grade Class (Baker)
12	00	愈						3rd-Blue
Ŀ		2						7th Grade Class (Gonzalez)
Ŀ		念						Sample- 5th Grade Class (Turner)
Class Management								
< Week >								My Assignments
1		Sunday 16 July			Frid 14 J	Thursday 13 July	Wednesday 12 July	Tuesday 11 July
								Tuesday

How can I use the Resource Center?

The Resource Center provides a menu of help categories. Click on the category that you want to explore to see explanations for each category. Take a look below for what you can expect.

			My Dash	board			
Shortcuts 💡							
Ø My Assignments	:	Ø My Assessments	:	Class Management	:	@ Assessmen	t/Assignment Center
Assessment Builder	:	Assignment Builder	:	User Management		Instructional	al Resources
My Classes							Create Class
Class Name						Class Do	Gradebook Progress Report
<u>11th Grade Class</u>						2	
3rd Grade Class (Baker)						盎	Progress Learning Resource Center
<u>3rd-Blue</u>						盘	
7th Grade Class (Gonzalez)						22	LET'S GET STARTED A step-by-step guide to help get you going
Sample- 5th Grade Class (Turner)						12	with Progress Learning.
							SHARE YOUR FEEDBACK What features do you want or need for your > school?
My Assignments							ANNOUNCEMENTS News just for you.
Tuesday 11 July	Wednesday 12 July	Thursday 13 July	Frida 14 Ju		Saturday 15 July	Sunday 16 July	FEATURE RELEASES >
calendar 11 Class I 1th Grade Class							(

Updates to Language and Text-to-Speech Settings

What is it?

Teachers can now have centralized access to the student settings. Note: These are global settings and teachers will have the flexibility to do assignment-specific text-tospeech and language settings within the Assignment Builder.

Where can I find this feature?

Navigate from Class Management to ensure all users can view and access settings by Content Area. These settings are located in School Center instead of Class Management.

How do I use the text-to-speech feature?

Select Text to Speech and toggle "On" or "Off" for each student by specific content area.

How do I use the language settings feature?

Select Language Settings and pick the language setting required for individual students by content area.

•						Home > Student Settings		Student Settings		
nple- 5th Grade Class (Turner)	¥					Class *				
at To Speech	Ing Text to speech is a global setting but can be overridd					Sample- 5th Orade Class (Turner)				
Language Setti	rest to speech is a global setting but can be overnoo	in in an assignment				Text To Speech Language Setting				
			Text t	o Speech		text to speech carguage second	Language settings are a global setting but can be overridde	n in an assignment		
me	Student ID	English	Math	Science	Social Studies				Lang	uage t
lams, Gregory		Off 💽 On	Off 💽 On	Off 🗨 On	Off 🗨 On	Name Student Id	Dashboard in Spanish K-5 Students Only	English	Math	
ker, Milah		Off 🗨 On	Off 🗨 On	Off 🗨 On	Off 🗨 On	Adams, Gregory	Off 🗇 On	 Toggle: English Default Toggle: Spanish Default 	 Toggle: English Default Toggle: Spanish Default 	
inderas, Antonio		Off 🗨 On	Off 🗨 On	Off 🗨 On	Off 🗨 On	Hami, Gregory		English Only	English Only	
erry, Halle		Off 🗨 On	Off 🗨 On	Off 🗨 On	Off 🗨 On			O Toggle: English Default	O Toggle: English Default	
ROWN, CATHERINE		Off Con	Off COn	Off C On	Off C On	Baker, Milah	Off On	Toggle: Spanish Default English Only	Toggle: Spanish Default English Only	
ROWN, THOMAS								 Toggle: English Default 	• Toggle: English Default	
		Off Con	Off Con	Off Con	Off COn	Banderas, Antonio	Off On	Toggle: Spanish Default	Toggle: Spanish Default	
san, Jackie		Off Con	Off Con	Off 🗨 On	Off Con			C English Only	C English Only	
indiey, Joshua	123	Off 🗨 On	Off 🗨 On	Off 🗨 On	Off 🗨 On	Berry, Halle	Off On	 Toggle: English Default Toggle: Spanish Default 	 Toggle: English Default Toggle: Spanish Default 	
aining, Andrea		Off 💽 On	Off 🗨 On	Off 🗨 On	Off 🗨 On	perry, name		English Only	English Only	
aining, Cutter		Off 🗨 On	Off 🗨 On	Off 🗨 On	Off 🗨 On			 Toggle: English Default 	 Toggle: English Default 	
aining, Easton		Off 🗨 On	Off 🗨 On	Off 🗨 On	Off 🗨 On	BROWN, CATHERINE	Off On	Toggle: Spanish Default English Only	 Toggle: Spanish Default English Only 	
aining, Penelope		Off C On	Off C On	Off 📹 On	Off 🗨 On			Toggle: English Default	Toggle: English Default	

Student View

What is it?

Class * Sampli Text 1 Name Adam Baker, Bande Berry, BROW BROW Char, Fendis Trainin Trainin Trainin

This feature is helpful to model for students how to use the program or to answer Study Plan questions as a part of your whole-group instruction. You can access a unique student view by using the steps outlined below. Watch the video <u>here</u> to learn about our new student view experience!

ogress		Produ	ict Feed	lback 💿 Help	V 🖉 Studen	Messaging	Rhonda McNamara TEACHER			
e							TX Demo School 2351			
Home School Center >	Shortcuts 💡									
Class Center Y	Center	Assignment Builder	:	Class Manage	gement	Ø My Assign				
Class Management Student View	Assessment Builder	Instructional Resources	÷	Ø My Assess	ss Center	Cente	sment/Assignment	Assignment Builder \$	Class Management	🕴 🧷 My Assignmen
Assessment/ Assignment Center	_				Class Managemen Student View	View As Studer	nt			×
Instructional					sessment/ signment Center	Select a grade leve	el to access a sample stude	ent view		
Resources	Class Name			Class Detai		Kindergarten	1st Grade	2nd Grade	3rd Grade	
Reports	8th Grade Math			盎	sources	4th Grade	5th Grade	6th - 12th Grade	1	Prog
	McNamara 4th Grade Math			228	ports	• <u>8th</u>	Grade Math		證	
	McNamara 8th Grade ELA			盎	_		12	_		
	McNamara-7th Grade Math			益			<u>12</u>			

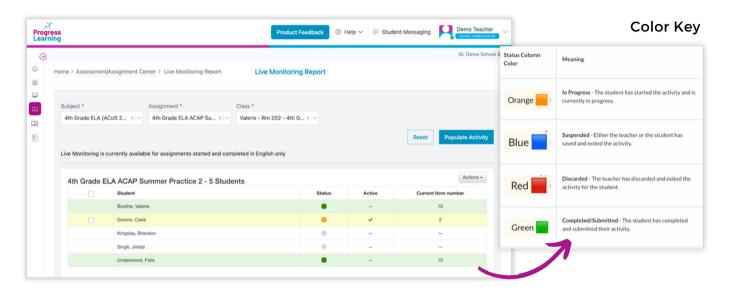
Live Monitoring

What is it?

Teachers can see which students are currently working on the assignment. A green check mark means that they are actively working. A red X means that they are inactive and have navigated away from the assignment screen.

Note: Teachers can monitor students who are ACTIVELY working on an assignment.

To learn more, click here.



Additional Teacher Options:

- <u>Pause/Resume</u>: This allows the teacher to temporarily pause the student's work. The student will not be permitted to continue until the teacher selects "Resume."
- <u>Go to:</u> This allows the teacher to direct the student to a specific question in the activity.
- <u>Save & Exit:</u> This allows the teacher to remotely save the student's work and exit them from the activity. The student will be able to resume the activity later from their assignments tab.
- <u>Discard & Exit</u>: This allows the teacher to remotely end the student's activity session without saving any of their work.

ect *		Assignment *	Class *				
Grade ELA (A	ACoS 2 $\times \cdot $	4th Grade ELA ACAP - S >	Valeris - Rm 202 - 4th G	3× ∽			
						Reset	Populate Activity
lonitoring is	currently availab	le for assignments started and	completed in English only				
						_	
							Actions -
n Grade E	ELA ACAP - S	Summer Practice - 5 St	tudents			-	Actions -
n Grade E	ELA ACAP - Student	Summer Practice - 5 St	tudents	Status	Active	C irren	II Pause
			tudents	Status	Active	Cirren	
	Student	ie	tudents			Curren	PauseResume
	Student Boothe, Valer	ie	tudents		-	Cirren	Pause Resume Go to
	Student Boothe, Valer Downs, Carla	ie ndon	tudents		-	C irren	Pause Resume Go to Save & exit

Video Library in Instructional Resources

What is it?

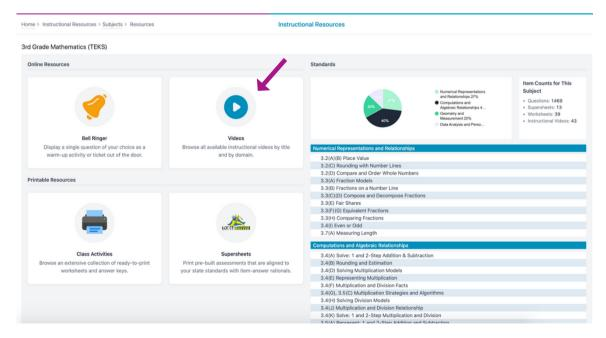
Within Instructional Resources, teachers and administrators can access the video library for the selected subject.

Where can I find this feature?

The Video Library is located within the Instructional Resources dropdown menu of the teacher dashboard. You will first select a subject area.



Next, click on Videos under the Online Resources section. Click here to learn more.



How can I use the Videos with my students for daily instruction?

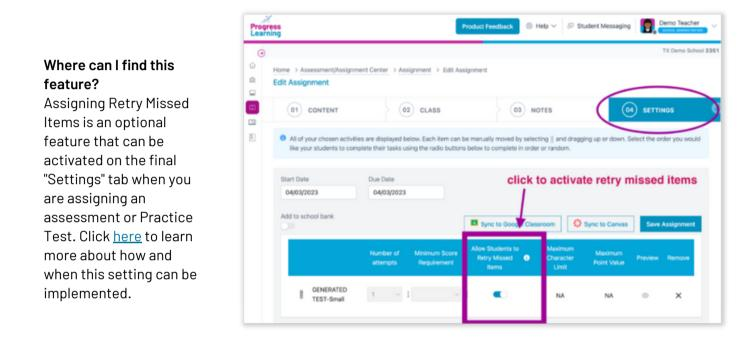
These videos can be used as bell ringers, review with partners, closure to a lesson, or to model understanding through whole-group practice.

Teachers can click on either the Title or Thumbnail to open the video and display questions to students. They can also expand the video to hide the questions before showing the video.

Retry Missed Items

What is it?

An assignment setting was added to give teachers the option to allow students to retry missed items after completing an assessment or test. Retry score information can be viewed by student and is also visible within the gradebook for teachers.

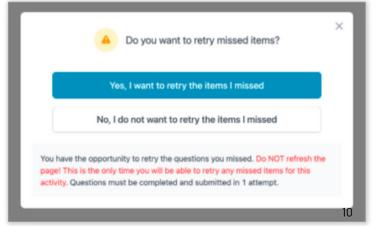


How does Retry Missed Items work with students?

When "Retry Missed Items" is activated, students will see a pop-up immediately after clicking "Submit." The pop-up asks if they would like to retry missed items. Students only see this screen if they've answered any questions incorrectly.

When a student selects to retry missed items, they are presented with only the items that were missed on the first attempt. After completion, they will see a breakdown of both their original and retry attempts.

<u>Note:</u> The students will only see this option one time. They must select "yes" and they must immediately work on the retry questions. If the students select "no," they will not see this option for this particular assignment again and the retry questions cannot be completed later.



New Item Types in "My Authored Questions"

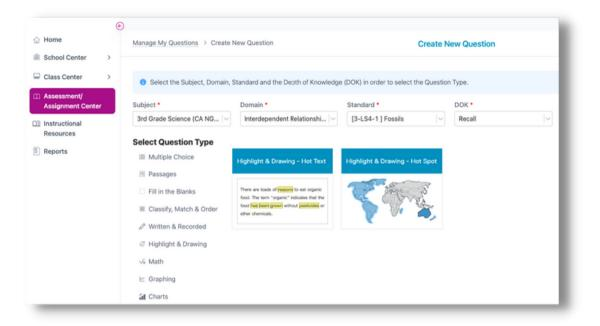
What is it?

Four new item types were added for users who author their own items.

Where can I find this feature?

These question types can be authored within the Question Builder from the Assessment/ Assignment Center.

- Highlight and Drawing Hot Spot
- Highlight and Drawing Hot Text
- Fill in the Blanks Image with Dropdown
- Fill in the Blanks 2nd Drag & Drop Option



Assignment Bank Updates

What is it?

The layout has been updated to a tabular model and a notifier has been added when grading is required. We simplified the icons down to one Grading Required icon which will appear when an item on the assignment requires manual grading.

IY ASSIGNI	MENTS		SHARED C	LASS ASSIGNMENTS	SCHOOL ASSIGNME	DIATION				
 Expand F 	ilter op	tions						0	reate New As	signment
A Lock/Unio	ck	Archive		Delete			🔒 Gr	ading Required	3	Shared by You
		Due Date 1		Name J	Res	ults Du	plicate	Preview	Assigned	Settings
~ 🗆	₿	06-07- 2023		Future date test 1 - 0 GENERATED TEST-S	Expand	to view	Ō	۲	Y	۲
	∎	05-30- 2023		Spanish preprod PRACTICE QUESTIO	NS 0	/1	Ō	۲	Y	۲
	8	03-16- 2023	0	Test assigning Share and assign - 2 ASSESSMENT-Test S Duplicate and assign	Share 1	<u>/4</u>	0	۲	Y	۲

Assignment Student Settings in the Assignment Builder

What is it?

These settings allow users to override global student language or text to speech settings for a single assignment.

Create Assignment without assigning to a Class			
My Classes	Eliminate 1 Answer for Multiple Choice Questions	Assignment Text To Speech Settings	Assignment Language Settings
11th Grade Class 0 of 10 students selected			
Grade Class (Baker) of 11 students selected			
3rd-Blue o of 3 students selected			
7th Grade Class (Gonzalez) of 10 students selected			
Sample- 5th Grade Class (Turner) 11 of 13 students selected			
Adams, Gregory		Off C On	Toggle: English D ~
Baker, Milah		Off 🤍 On	Toggle: English×
Banderas, Antonio		Off 🔍 On	Toggle: Spanis × V
Berry, Halle		Off 🤍 On	Toggle: English × V
BROWN, CATHERINE		Off 🤍 On	Toggle: English × ~
BROWN, THOMAS		Off 🔍 On	Toggle: English×
Chan, Jackie		Off 🔍 On	Toggle: English D ~
Fendley, Joshua		Off 🔍 On	Toggle: English×

Premium Assessments

What is it?

Premium Assessments have been added to Assignment Builder within the Assessment/Assignment Builder.

What Premium Assessments are included in this feature?

- 1. Pre- and post-tests (diagnostics)
- 2. SAT, ACT, PSAT, and AP practice tests
- 3. State mock assessments

		02 CLAS	s	03 NOTE:	S	> (04 SETTINGS	
Create a name for your assignment and			ctivities from the options belo	w for your assignment. You will have	e the ability to narrow your conten	t down by Domain	and Standard within indiv	idual activities.
signment Name		Subject						
demo		3rd Grade Reading	ig (TEKS)	~				Save and Con
SUMMATIVE AND DOMAIN	🥢 Premi	um Assessment Date	\$	Name				Preview
PRACTICE TESTS		01-31-20	23	3rd Grade STAAR RLA Practic	ce Assessment			0
		04-26-20	22	Diagnostic Pre-Test				0
PRACTICE QUESTIONS				Diagnostic Post-Test				0
PRACTICE QUESTIONS		04-26-20	22	biognostic i ost rest				
		04-26-20	22	Disgroater our reat	S Shared by you	Teacher Shared	District Assessment	A School Admin
		04-26-20 Date	22 Name	Disgrittine For For	(S) Shared by you (S)	Teacher Shared	D District Assessment Preview	School Admin Completed
IDEO LESSON			_		S Shared by you S			-

Assessment Builder Redesign

What is it?

The purpose of the updates is to simplify the assessment creation process and to provide more visibility. The settings have been added to the Preview tab and will include visibility into questions added, total points, and DOK information.

Assessment tag management has been moved to Assessment Bank from the Assessment/ Assignment Center.

-						Save and Preview						02 PREVI	EW			
1 Assessment Name	demo															
2 Subject	3rd Grade Reading (TEKS	\$ v		Total Questions Total Points		0	0	Search and select questions	using 1 Will Select the Ques	tions' and/or 'Question Quick Pick'. You	will be able to preview y	our assessment, arran	ge the questions, and manage	settings on the 'Previe	w' tab.	
Add Tag(s)	Фтаgs +			Standard count		0	1	Assessment Name	demo							Save and Previe
3 Choose to select individual	idual questions, a quick-pick l	by our generator, or combine the	n using any of the search options	0			(2)	Subject	3rd Grade Reading (TER	(S) ~			Total Questions Total Points			0
I Will Select the Questions	Question Quick Pick						Add 1	Fag(s)	Фтаgs +				Standard count			G
DOMAIN AND STANDARD	PASSAGE QUESTIONS	MY AUTHORED QUESTIONS					3	Choose to select individu below	al questions, a quick-pic	k by our generator, or combine th	em using any of the s	earch options	0			
Select Domain(s)		Select Standard(s)	Question Type		Passage Category		_	Will Select the Questions								
Reading ×		3.6(0) Key ideas ×	× - All Questions ×		× v Select		~	OMAIN AND STANDARD	PASSAGE QUESTIONS	MY AUTHORED QUESTIONS						
Reading					Sort By			DIRAN AND STANDARD	PASSAGE QUESTIONS	MT ADDINUED COESTIONS						
River Otters								lect Domain(s) Reading ×	xv	Select Standard(s) 3.6(F) Inferences (Info) ×	x -	Question Type All Questions ×				
NUME SAME					Lexile Score 930 0 . Word Count 233	of ⁽¹⁾ questions selected		nonegy a		and a management of the second		An QUESSION A				
•					View all questions a	ssociated with cassage		Reading						Sort By		
Mars: The Red Plane	1				Lexile Score 740	of 1 questions selected		3.6(F) Inferences (Info)							^
•					Word Count 300	ssociated with passage		Select Question - Click	to View			Point Value	Question Type	DOK	Favorites	Feedback
			con con search and Assessment	i select questions using 1 Will	Select the Questions' and/or 'Question C	Duick Pick: You will be able to preview	02 PRE		age settings on the 'Preview' t	ab.	aview					
			(2) Subject		de Reading (TEKS)			Total Questions Total Points			1 0					
			Add Tag(s)	@Tags				Standard count			8					
						r combine them using any of the	e search options	Reading			3					
					is, a quick-pick by our generator, o											
			I Will Select th	he Questions Question	Quick Pick											
			Questions	shall be chosen for ALL doma	ins, according to the percentages in the	pie chart defined by state testing sta	andards.									
			Assessment	Length												
			Small 10 Question	15						edina 62%						
			Medium 20 Question							ading 62% ting 38%						
			Large													

Assessment Bank Updates

What is it?

The layout is updated to a tabular model with the addition of a section for Premium Assessments.

> Assessm	nent/As:	signment Center > Assessment	Bank	Assessm	nent Bank					
ASSESSME	ENTS	FULL ASSESSMENT BANK	PREMIUM ASSESSMENTS							
							Create New	Class Assessment	Create Nev	w School Assessme
Expand	Filter O	ptions								
Add Ta	ag	Archive 🔋 Delete					Shared by You	S Teacher Shared	D District	A School Admin
	ag	Archive Delete Create Date	Name ↓	Code	Results	Tag	S Shared by You Settings	S Teacher Shared Action	D District Assign	A School Admin
			Name↓ demo	Code TVFTUAHUMH	Results	Tag \bigcirc 0				
		Create Date ↑					Settings	Action	Assign	Edit
(\$)		Create Date ↑ 07-14-2023	demo	TVFTUAHUMH	0	0 0	Settings ®	Action	Assign	Edit
(\$)		Create Date ↑ 07-14-2023 01-04-2023	demo Math Test	TVFTUAHUMH FERZLFNZRY	0	○ 0 ○ 0	Settings ©	Action	Assign 윤 윤	Edit E
\$ \$ \$		Create Date ↑ 07-14-2023 01-04-2023 01-02-2023	demo Math Test demo	TVFTUAHUMH FERZLFNZRY CEGRWNGHAP	0 0	0 0 0 0	Settings © ©	Action	Assign & & &	Edit E E E

Reports

Assessment Comparison Report

What is it?

With Assessment Comparison, teachers, school admins, and district admins will be able to compare student results between two assessments.

Where can I find this feature?

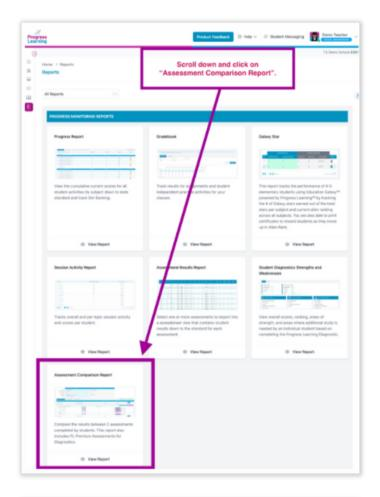
This report is located under the "Reports" icon on the left side of the teacher dashboard. Teachers will scroll down and click on the "Assessment Comparison Report" box.

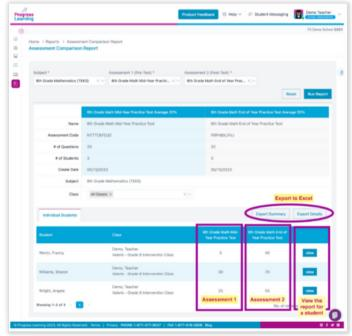
How do I use this report to view data to support progress monitoring?

Teachers will choose the two assessments to be compared in the correct date order. The report will load and will display the results from both assessments side by side. This report is great for viewing growth between assessments and setting goals with students for intervention, tutoring, or small-group review.

- This report is exportable to Excel. You can export a summary report or a detailed report that shows the comparisons by student, domain, and standard.
- You can click on the "View" button to see a comparison report for just a single student.

Click <u>here</u> to learn more and see samples of how data is pulled for a single student or exported for a summary or detail view.





Mastery Tab Added to Results Report

What is it?

This tab provides school-level data to district users and class-level data to school users showing the percentage of students who mastered an activity.

Where can I find this feature?

This feature can be found by navigating to the Results Report accessed from Assessment Bank, Assignment Bank, or Gradebook.

School Dot Rank	Student Dot Rank	Student Details	Item Analysis Item Ar	alysis Beta Assignment Mastery	
	s Learning Dot Rank, m	astery is defined by st.	idents earning a green dot. Y	ellow and pink dots show that addition	I practice is required. Only completed activities are included in the
data.					
					0.0
lass		# Completed	Not Mastered	Mastered	6.0
l lass Im Class		# Completed	Not Mastered 67.00%	Mastered 33.00%	6 P

Partial Scoring to Technology-Enhanced Items

What is it?

Reporting will be updated to reflect point values including partial points earned by students. Because technology-enhanced Items contain multiple answers within 1 question, updates have been made to allow students to receive partial credit when they get some of the answers correct.

Where can I find this feature?

The Progress Learning question bank has been updated to support this feature and users will be able to view point values for each question within the Assessment Builder and results reporting. All reporting has been updated to ensure both teachers and students are able to see partial credit earned, and scoring will include partial points in the calculation of the final score.

2023 Updates Snapshot

Integrations	
Google Classroom	Users now have the ability to link their Google Classroom account at multiple schools.
Canvas	Canvas users will have the ability to link their accounts at multiple schools. We have removed the requirement to enter an Account ID each time a user uses Canvas SSO to log in.
NWEA MAP with Liftoff	Users are able to integrate midyear NWEA results to update Liftoff Galaxy Levels for students.
Assessments & Assignme	nts/Instructional Resources
Passage Questions	Passage Questions related to the same passage will appear together. Meaning, they will not be spread throughout the activity (regardless of the randomization setting).
Assignment Builder	"Generated Tests" have been relabeled as "Summative and Domain Tests."
Tag Management	The Tag Management button is being moved out of the main Assessment/Assignment Center screen and into the Assessment Bank.
Question Count for Domain Tests	In the Assignment Builder, there is now a question count for Domain Tests.
District Users	District users now have Instructional Resources in their dashboard.
Reports	
Results Report New Mastery Tab	If viewed by a district user, this tab shows the % of mastery for the activity by school. If viewed by a school user, this tab shows the % of mastery by class based on dot rank %.
Total Point Value	When previewing questions, teachers can now view the Total Point Value for TEIs when building assessments. The points will display for all questions, not just TEIs.
Assessments and Assignments Icon Update	We have updated the sharing icons on assessments and assignments the author has shared, as well as those that have been shared with them. Assignment type icons have been removed from the Assignment Bank and replaced with an icon to notify when manual grading is required.
Student Dashboard	
Partial Credit for Students	Student results screens will now show partial credit where partial credit is possible.
Redirect for Students in Results Screen	Students have an option to "Return to Assignments" or "Return to Study Plan" based on the originating screen for their activity.
Game Arcade Lock Notification for Students (6th-12th Grade)	A Game Arcade lock has been added with messaging to students.
Game Arcade	A leaderboard has now been added for Game Arcade for students in 6th-12th grade.